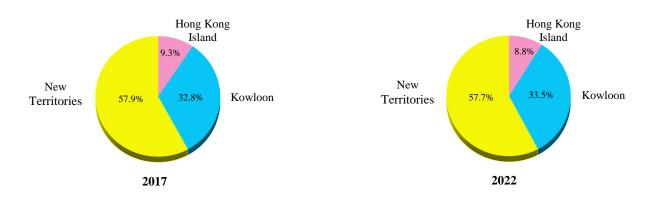


Population by type of housing¹

			%
	2012	2017	2022
Public permanent housing ²	46.6	44.7	46.0
Rental housing	29.7	29.0	30.3
Subsidised sale flats	16.8	15.7	15.7
Private permanent housing ³	52.9	54.6	53.3
Temporary housing ⁴	0.6	0.7	0.7


Population in public permanent housing of the HA by district



Domestic households by type of housing¹

		Thousand		
	2012	2017	2022	
Overall	2 386	2 533	2 671	
			%	
Public permanent housing ²	46.2	45.4	46.3	
Rental housing	30.6	30.5	30.7	
Subsidised sale flats	15.6	14.9	15.6	
Private permanent housing ³	53.1	53.7	53.0	
Temporary housing ⁴	0.7	0.9	0.7	

Domestic households in public permanent housing of the HA by district



As at 31 March 2023, there were some 189 600 elderly households (i.e. all household members were aged 60 or above) in HA PRH flats, representing 24% of all households in HA PRH flats.

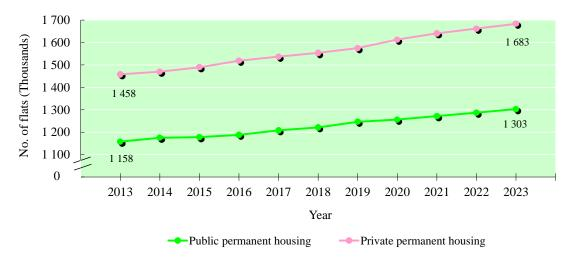
%

	No.	of persons
2012	2017	2022
2.9 2.8	2.7	
2.9	2.8	2.7
2.8	2.7	2.7
3.1	3.0	2.7
2.9	2.9	2.7
2.4	2.4	2.4
	2.9 2.9 2.8 3.1 2.9	2012 2017 2.9 2.8 2.9 2.8 2.8 2.7 3.1 3.0 2.9 2.9

Stock of flats by type of permanent housing			
(as at end March of the year)		Thousa	unds ('000)
	2013	2018	2023
Overall	2 616	2 775	2 986
Public permanent housing ⁵	1 158	1 221	1 303
Rental housing	766	815	856
Subsidised sale flats	391	405	447
Private permanent housing ⁶	1 458	1 554	1 683

Stock of flats in public and private permanent housing

(as at end March of the year)




Stock of HA PRH flats by age of block

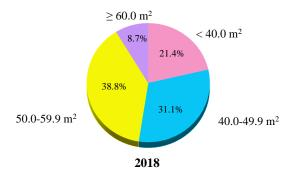
(as at end March of the year)

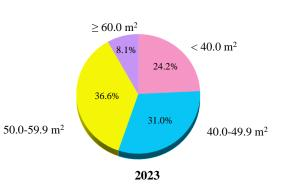
(as at end March of the year) Overall		Thousa	nds ('000)
	2013	2018	2023
	728	777	819
0 - 5 years	78	79	70
6 - 10 years	80	67	70
11 - 15 years	141	80	67
16 - 20 years	94	139	80
21 - 25 years	64	93	139
26 - 30 years	102	53	92
31 - 35 years	112	97	44
36 years and over	57	168	258

Stock of HA PRH flats by flat size (m², **IFA**) (as at end March of the year)



Stock of HA HOS flats⁷ **by flat size (m², SA)** (as at end March of the year)





Production of flats by type of permanent housing

		Thousa	nds ('000)
	2012	2017	2022
Overall	20	32	40
Public permanent housing	10	14	19
Rental housing	10	11	12
Subsidised sale flats ⁸	0	3	7
Private permanent housing (excluding village houses) ⁹	10	18	21

		Thous	sands ('000)
Production of HA PRH flats ¹⁰ by district	2012	2017	2022
Overall	10	11	12
			%
Hong Kong Island	0.0	0.0	0.0
Kowloon	100.0	25.7	0.0
New Territories	0.0	74.3	100.0

		Thousa	unds ('000)
Production of private permanent housing (excluding village houses) ⁹ by district	2012	2017	2022
Overall	10	18	21
			%
Hong Kong Island	17.3	8.2	11.6
Kowloon	33.6	37.6	26.9
New Territories	49.2	54.3	61.5

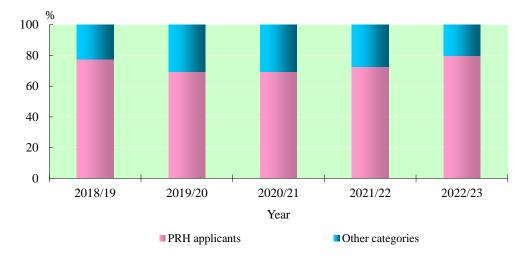
The HA's Housing Construction Programme ¹¹					
				Thous	sands ('000)
	2023/24	2024/25	2025/26	2026/27	2027/28
PRH/GSH flats	13	17	15	15	15
Other subsidised sale flats	٨	11	8	6	9

^ Less than 500

Allocation of HA PRH flats

		Thou			
	2012/13	2017/18	2022/23		
Overall	27	21	31		
By allocation category					
PRH applicants	16	16	25		
Other categories ¹²	11	6	6		

Allocation of HA PRH flats



PRH applicants			
(as at end March of the year)		Thousa	ands ('000)
	2013	2018	2023
General applicants	117	153	133
QPS applicants	112	119	97

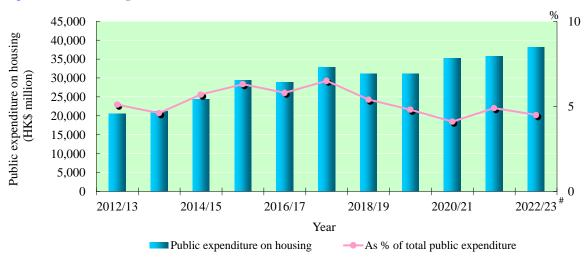
The average waiting time for the general applicants housed to HA PRH flats in the year 2022/23 was 5.3 years. ¹³ *For 2023/24, the monthly income limit and asset limit for a 4-person household are HK\$30,950 and HK\$573,000 repectively.*

Living space of HA PRH tenants			
(as at end March of the year)			m ² (IFA)
	2013	2018	2023
Average living space per person ¹⁴	13.0	13.3	13.8
			%
Proportion of households with living space per person below 5.5 m ²	0.4	0.6	0.5

Rent of public and private permanent housing			
		HK / m ² (IFA)	
Rent of HA PRH flats	2013	2018	2023
(average monthly rent as at end March of the year)			
Hong Kong Island	50	61	75
Kowloon	55	68	84
New Territories	44	54	67
		HK\$ / m ² (SA)	
Rent of private permanent housing ¹⁵	2013	2018	2023
(average monthly rent of flats $<70 \text{ m}^2$ in the 1 st quarter of the year)			
Hong Kong Island	323	440	395
Kowloon	253	359	339
New Territories	189	267	257

Price of private permanent housing ¹⁶			
(average price of flats $<70 \text{ m}^2$ of the year)	HK / m ² (SA)		
	2012	2017	2022
Hong Kong Island	111,438	160,022	173,349
Kowloon	88,358	130,764	151,645
New Territories	65,678	109,241	132,273

Public expenditure on housing ¹⁷			
		Н	K\$ million
	2012/13	2017/18	2022/23 #
Public expenditure on housing	20,501	32,780	38,166
			%
As % of total public expenditure	5.1	6.5	4.5



Public expenditure on housing

Revised estimate

Explanatory Notes

1. Data source : Census and Statistics Department

Figures on **population**, **domestic households** and **average household size** are compiled based on the results of the General Household Survey and the mid-year population estimates of the Census and Statistics Department (C&SD). The General Household Survey covers the land-based non-institutional population of Hong Kong. Land-based non-institutional population refers to the Hong Kong Resident Population (including usual residents, home-based and non home-based mobile residents) excluding inmates of institutions and persons living on board vessels.

2. **Public permanent housing** covers the following :

- (a) **Rental housing** which includes :
 - (i) PRH flats and IH flats of the HA; and
 - (ii) Rental flats and SEN flats of the HS.
- (b) Subsidised sale flats which includes :
 - (i) Flats under the TPS of the HA;
 - (ii) Flats under the HOS, PSPS, MIHS, BRO and MSS of the HA;
 - (iii) Flats under the GSH of the HA;
 - (iv) Flats under the FFSS, SCHS and SSFP of the HS; and
 - (v) Flats under the subsidised sale flat scheme of the URA.

HOS/PSPS/MIHS/BRO/MSS/GSH/TPS/FFSS/SCHS/SSFP flats that can be traded in the Open Market (i.e. flats sold prior to HOS Phase 3B or flats with premium paid) are classified as private permanent housing and are excluded from subsidised sale flats.

3. **Private permanent housing** covers the following :

- (a) Private housing blocks;
- (b) Flats built under the UIS of the HS;
- (c) Villas/bungalows/modern village houses;
- (d) Simple stone structures/traditional village houses; and
- (e) HOS/PSPS/MIHS/BRO/MSS/GSH/TPS/FFSS/SCHS/SSFP flats that can be traded in the Open Market.
- 4. **Temporary housing** includes such temporary structures as roof-top structures, huts and places not intended for residential purposes (e.g. staircases, corridors).
- 5. Figures on **stock of flats in public permanent housing** are based on the administrative records of the HA and the HS. They cover rental flats and subsidised sale flats of the HA and the HS, but do not include the subsidised sale flats provided by the URA. Please refer to Note 2 for details.
- 6. Figures on **stock of flats in private permanent housing** are based on the frame of quarters maintained by the C&SD. Please refer to Note 3 for details.
- 7. **HA HOS flats** include flats under the HOS, PSPS, MIHS, BRO and MSS of the HA. Figures on **stock of HA HOS flats by flat size** include flats that can be traded in the Open Market (i.e. flats sold prior to HOS Phase 3B or flats with premium paid).
- 8. Figures on **production of subsidised sale flats** do not include the subsidised sale flats provided by the URA in 2015/16 and 2020/21.
- 9. Figures on **production of private permanent housing (excluding village houses)** are based on data maintained by the Rating and Valuation Department.
- 10. Figures on **production of HA PRH flats** include PRH flats and flats of projects transferred from the HOS to PRH. IH flats and flats under projects built as rental housing but subsequently transferred to the BRO/MSS housing are not included.
- 11. Figures are based on the Housing Construction Programme as at June 2023 prepared by the Housing Department.

- 12. **Other categories** include "clearance rehousing", "estate clearance and major repairs", "compassionate rehousing", "transfers", "emergency rehousing" and "junior civil servants and pensioners".
- 13. **Waiting time** basically refers to the time taken between registration for PRH and first flat offer, excluding any frozen period during the application period (e.g. the applicant has not yet fulfilled the residence requirement, the applicant has requested to put his/her application on hold pending arrival of family members for family reunion, the applicant is imprisoned). The **average waiting time for general applicants** refers to the average of the waiting time of those general applicants who were housed to PRH in the past 12 months.
- 14. **Average living space per person** is calculated by taking the average of the living space per person of all PRH households. The living space per person of each PRH household is defined as the ratio of the internal floor area of the PRH flat occupied by the PRH household and the number of authorized persons in that household.
- 15. Data source : Rating and Valuation Department

Rent of private permanent housing refers to market rent of fresh lettings of private residential flats.

16. Data source : Rating and Valuation Department

Price of private permanent housing refers to the transactions which took place during the reference periods and have been scrutinized by the Rating and Valuation Department for stamp duty purposes.

17. Data source : Financial Services and the Treasury Bureau

Public expenditure on housing comprises government expenditure (expenditure charged to the General Revenue Account and financed by the Government's statutory funds) and expenditure by the HA.

18. Figures may not add up to the total due to rounding.

Abbreviations

BRO	Buy or Rent Option Scheme
FFSS	Flat-For-Sale Scheme
GSH	Green Form Subsidised Home Ownership Scheme
HA	Hong Kong Housing Authority
HOS	Home Ownership Scheme
HS	Hong Kong Housing Society
IFA	Internal Floor Area
IH	Interim Housing
MIHS	Middle Income Housing Scheme
MSS	Mortgage Subsidy Scheme
PRH	Public Rental Housing
PSPS	Private Sector Participation Scheme
QPS	Quota and Points System
SA	Saleable Area
SCHS	Sandwich Class Housing Scheme
SEN	Senior Citizen Residences Scheme
SSFP	Subsidised Sale Flats Projects
TPS	Tenants Purchase Scheme
UIS	Urban Improvement Scheme
URA	Urban Renewal Authority